CALM RESIDENTIAL SMART AND DESIGNER FANS

Features







- Specially designed mixed-flow impeller ensures high airflow and low noise level.
- o Casing and impeller made of quality durable UV-resistant plastic.
- Built in backdraft damper.
- Suitable for installing within bathroom zones 1 and
- o Complies with part L and part F of the building regulations.
- Low energy consumption: down to 7.5 w (SFP 0.278 w/l/s).
- o Built-in anti-vibration mounting to further reduce noise.
- o Available in white, chrome, red and black.
- Standard, timer, pull cord, pull cord & timer, humidity and PIR control options.
- 5 year warranty.
- Available in 100mm, 125mm & 150mm versions.

Options











Model	CALM 100/125 / CALM (MAX) 150*				
Modification	S	T	ST	Н	IR
Standard					
Pull-cord switch	•		•		
Run-Onr		•	•	•	•
Humidity sensor				•	
Motion sensor (PIR)					•

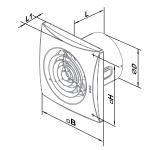
Standard

- no controls.
- Pull-Cord (S)
 - Built-in pull cord.
- Run-on Timer (T)
 - Run-on timer adjustable from 2 to 30 minutes.
- Run-on Timer & Pull Cord (ST)
 - · Built-in pull cord.
- o Humidity Sensor (H)
 - Humidity sensor- adjustable from 60% to 90% RH.
 - Run-on timer adjustable from 2 to 30 minutes.

o PIR Detector (IR)

- Movement Detection range from 1 to 4km.
- Movement detection angle up to 100 degrees.
- Run-on timer adjustable from 2 to 30 minutes.

Overall dimensions



Dimensions, mm	Ø D	В	Н	L	L1
Calm 100	99	158	136	81	26
Calm 125	123.5	182	158	91	27
Calm 150	147.5	214	190	111	32



Air capacity up to 88 l/s.



Specific fan power (SFP) Down to 0.278 w/l/s.



Sound pressure level Down to 25 dB(A).



Calm
















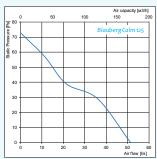


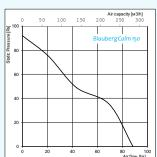
Technical data

Chrome

Model	CALM 100	CALM 125	Calm 150
Voltage [V]	230	230	230
Power [W]	7,5	17	19
Current [A]	0,049	0,11	0,09
SFP [w/l/s]	0.278		0.215
Air capacity [m³/h]	97	187	318
Sound pressure level [dB(A)]	25	32	33









^{*}Must be fitted in accordance to the 17th edition wiring regulations