

JC180033

ToughLED[™] Pro

ToughLED™ Pro 1500mm 5ft Single 29W IP65 4000K FR

Features & Benefits

- High efficiency up to 145 lpcW
- 90° Lock-in-place side clip design, keeps clips clear during installation
- Detachable 4 pin terminal block with multiple positions adjacent to all cable entry points
- Inbuilt loop-in/loop-out cable restraints to ensure that cables do not clash when closing the fixture
- Plug & play emergency & microwave sensor modules with optional remote control
- Ultra-wide surface mount bracket rail to enable flexibility to locate joists
- Wide body for retrofitting BESA conduit box mounting, with rear, side and end conduit entry points
- Unique rear IP65 gasket, sealing cable entry from within the fixture for surface mounting applications
- 4ft, 5ft, 6ft single and twin light outputs in both opal and prismatic diffuser options
- Microwave step dimmable, DALI and 1-10V dimmable options available
- 5-year extended warranty on fixture and batteries, which uses LifePO4 batteries for improved performance and life



General Information

| Mounting | Surface or Suspended |
|------------------------------|---|
| Environment | Suitable for exterior and interior applications |
| Suitable For Zones | Zone 1 |
| Product Group | LED - Surface |
| Product Range | ToughLED™ Pro |
| IK Rating | IK08 |
| Trade Name | ToughLED™ Pro |
| Color Finish | Grey |
| Product Shape | Rectangular |
| Product Weight(kg) | 1.70 |
| Overall Dimensions | 1570 x 96 x 81.3 |
| Light Source | LED |
| Recommended Product Location | Wall or Ceiling Mount or suspended, suitable for a wide |
| | variety of applications. Including Warehouses/storage |



| | facilities. Car parks and manufacturing. |
|------------------------------|---|
| Method Of Fix | Mounting Brackets, Suspension chains or conduit mounting |
| Distance From Lighted Object | 0.3m |
| IP Rating | IP65 |
| Origin of manufacturer | Made in China |
| | 2 years standard warranty extends to 5 years when |
| Warranty | registered within the first year of purchase (See Website for |
| | terms and conditions) |
| Driver Manufacturer | JOL |
| LED Manufacturer/Type | BMTC/2835 |
| | |

Electrical

| Voltage Rating | 220-240 |
|--------------------------------------|----------------------|
| Primary Running Current(Amp) | 0.25 |
| Inrush current(Amps) | 8 |
| Operating Frequency Hz | 50/60Hz |
| Secondary running current(mA) | 500 |
| Constant Current or Constant Voltage | CC |
| Luminaire Circuit Wattage | 29 |
| Class | I |
| Output Voltage Max/Range (VDC) | 66VDC max |
| Total Harmonic Distortion (THD)% | <20 |
| EMC Compliant (EN55015) | Yes |
| Power Factor Correction | 0.9 |
| Input Electrical Connections | Live, Earth, Neutral |
| Dimmable | Νο |
| | |

Thermals

| Thermal Cut Out | Yes |
|--------------------------------|------------|
| Operating Temperature Range °C | -20 to +50 |

Performance Data

| LED Life (Hours) | 54000 |
|------------------|-------|
| | |

Hours life stated is an indication of expected L70 chip and light output calculations when operating in optimum conditions. Product warranty period supports the full product during the term given. The L70 hours expectancy is not correlated with the full product warranty term, nor is it a representation of lumen depreciation during the warranty period.

| Energy Rating | |
|---|-------|
| Energy Raung | С |
| Actual Lumen Output | 4200 |
| Lumens Per Circuit Watt | 145 |
| Standard Deviation Colour Matching - SDCM | <5 |
| Color Rendering Index | 80-89 |
| CRI: Ra | 80 |
| Correlated Color Temperature | 4000K |
| Beam Angle ° | 120 |
| | |

This product contains a light source of energy efficiency class

| LOR (Light Output Ratio) % | 100 |
|----------------------------|----------------------------|
| Photometry Available | Yes: available on request. |

Construction

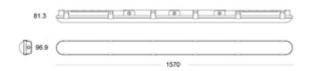
| Primary Material | Polycarbonate |
|------------------|---------------|
| Outer Diffuser | Polycarbonate |
| Driver Housing | Polycarbonate |

Packaging

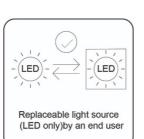
| 157.5 x 10 x 8.5 |
|------------------|
| 1.91 |
| 9 |
| 159 |
| 31.5 |
| 27 |
| 17.16 |
| 18.06 |
| 5052544110269 |
| 15052544110266 |
| |


Standards & Approvals

| Manufactured In Accordance To | BS EN 60598:2015, 2-1 |
|-------------------------------|----------------------------------|
| CE Marked | Yes |
| UKCA Marked | Yes |
| Date code/Purchase order No. | Yes |
| WEEE Symbol | Yes |
| Certificate Of Conformity | Available on request |
| Accredited Members | LIA, IS09001-2015, IS014001-2055 |
























JCC Lighting LTD, Lux Park, Chichester Business Park, City Fields Way, Tangmere, Chichester, West Sussex, PO20 2FT. Sales: 01243 838999 (8am to 5pm Monday to Friday) Fax: 01243 838998 | <u>sales@jcc.co.uk</u> | <u>www.jcc.co.uk</u> Company Registration Number: 03044848 | VAT Number: 918544112

This document is uncontrolled if printed, all information is subject to change

Version 189 [30/09/2022]