'ONE FAN FITS ALL' CYFAN CENTRIFUGAL EXTRACT FAN

FILTERLESS TECHNOLOGY AND INSTALLED PERFORMANCE GUARANTEED. nuaire NING TECHN



BENEFITS

The Nuaire CYFAN centrifugal extract fan is a major advancement and has been designed to meet the flow rates for all wet room applications such as the bathroom, kitchen, utility, WC etc. The fan has the option to select either continuous or intermittent operation up to installed performance 60l/s. The fan can also be converted to operate as a 24V DC SELV for zone 1 & 2 applications.

ONE FAN

Meets all duty & application requirements.

CAPABILITY TO CONVERT 230V TO 24V SELV

Fan can be converted to 24V DC SELV using transformer enclosure supplied.

UNIQUE SUB SPIGOT FEATURE

Ventilates adjoining bathroom/WC applications.

QUIET RUNNING

Utilising market leading motor and impeller technologies.

INSTALLED PERFORMANCE GUARANTEED

Flow rates tested with 300mm duct and low resistance wall grille.

MEETS CURRENT BUILDING REGULATIONS

Approved F&L for intermittent or continuous use Scottish Technical Handbook (BRE 398) Technical booklet K.

FILTERLESS TECHNOLOGY

Low maintenance, low energy & life cycle costs.

DAILY RUN MONITOR

Detects number of days operation.

ENERGY SAVING RELATIVE HUMIDITY

Effectively monitors and controls condensation.

FLEXIBLE AND ADAPTABLE TO HOUSEHOLDS

Operation modes can be adapted on change of tenants and lifestyles.

SUITS ALL APPLICATIONS

Surface, recessed, window and adjoining bathroom/WC (see typical adjoining bathroom/WC installation illustration below).

COST EFFECTIVE FOR HOUSING PROVIDERS/MAINTENANCE TEAMS

Hassle free – stock just 'one' fan.

MULTIPLE SPIGOT CONFIGURATIONS

For easy installation and replacement of existing fans.

IPX4 RATED

Suitable for zone 1 applications.

AESTHETICALLY PLEASING

Most compact centrifugal fan on the market.

LOW MAINTENANCE

Designed for ease of cleaning and servicing in mind.

ANCILLARIES

CYFAN-RKIT – Recess Kit

CYFAN-DKIT – Subsidary Spigot Kit for adjoining
Bathroom/WC

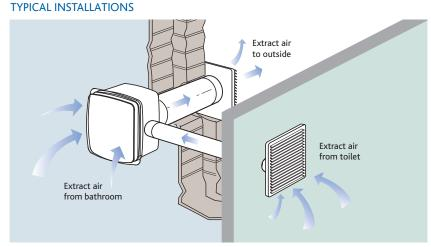
CYFAN-WALLKIT-BR – TELESCOPIC 5" PIPE C/W
LOW RESISTANCE LOUVERED OUTLET (Brown)

CYFAN-WALLKIT-COT (Cotswold Beige)

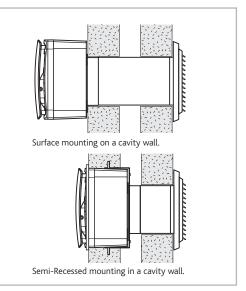
CYFAN-WALLKIT-TC (Terracota)
CYFAN-WALLKIT-WH (White)

5 YEAR WARRANTY

5 year manufacturer's warranty, 1 year parts and labour and 4 additional years parts only.

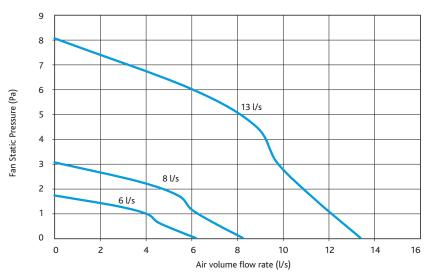


Typical installation of fan unit with optional subsidiary spigot kit in bathroom and adjacent toilet application.

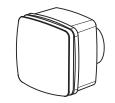


PERFORMANCE

CYFAN - Continuous Performance



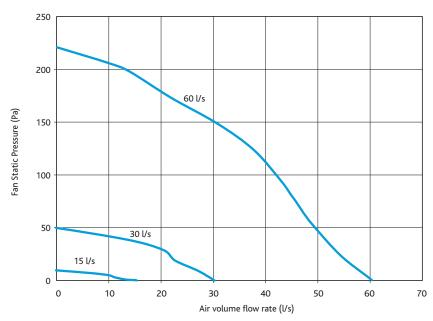
Casing



Code description

CYFAN

CYFAN - Intermittent Performance



Graphs above includes 300mm duct and low resistance wall grille.

INTERMITTENT OPERATION PERFORMANCE & SOUND LEVELS

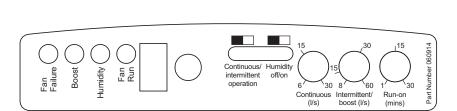
Duty (l/s)	Power (w)	Sound (dBA @ 3m)
Trickle	1	<16
15	2.5	20
30	6	32
60	30	45

CONTINUOUS OPERATION PERFORMANCE & SOUND LEVELS

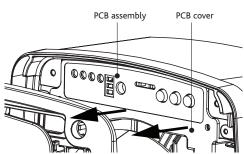
Duty (l/s)	Power (w)	Sound (dBA @ 3m)
6	1	<16
8	1.5	<16
13	2	17

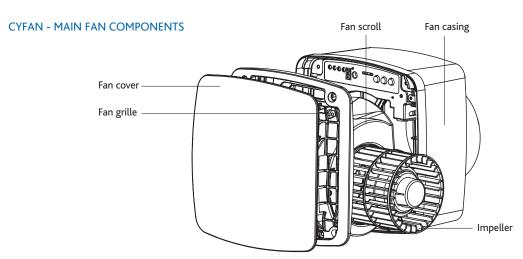


PCB ASSEMBLY CONTROL COVER AND FUNCTIONS



Removal of PCB cover from casing.





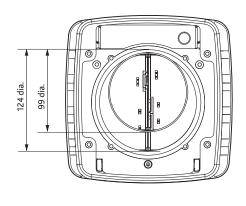
CYFAN - DIMENSIONS (mm)

Front view

Top view

802

Back view

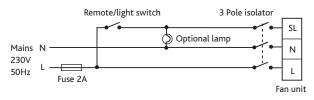


179

Side view

WIRING

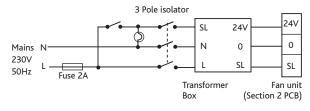
Wiring for unit serving bathroom (via remote switch)



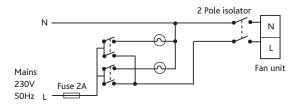
Wiring for unit serving bathroom or kitchen (via pull-cord)



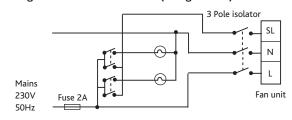
24V SELV Wiring (via remote switch)



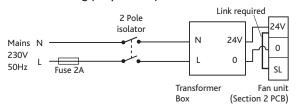
Wiring for two room installation (No Run-on)



Wiring for two room installation (Using Run-on)



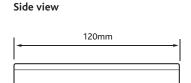
24V SELV Wiring (via pull-cord)



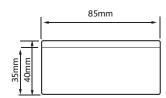
POWER CONSUMPTION

	230V
Unit input power (watts)	33
Full load current (amps)	0.3
Starting Current (amps)	0.3

TRANSFORMER DIMENSIONS (MM)



End view



TRANSFORMER DETAILS

Transformer Installation notes for wiring sizes

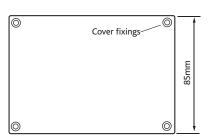
It is important to note that the size of wire used between the transformer and the fan unit can have an adverse effect on the units performance if the following table is not adherred to.

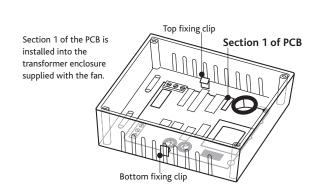
Mains Supply: (230V) 0.5mm sq.

Transformer to fan (24V units only)

Cable run (max. 10 metres)	Cable size
Up to 2m	0.75 mm sq.
Up to 4m	1.0 mm sq.
Up to 6m	1.5 mm sq.
Up to 10m	2.5 mm sq.

Plan view







CONSULTANTS SPECIFICATION

NUAIRE CYFAN - ONE FAN

The extract fans shall be as Nuaire Ltd 'Cyfan' and shall include the following.

The fan shall be capable of a fully adjustable duty of between 6 and 60l/s when installed with a through the wall 300mm duct and external low pressure grille.

The fan shall be complete with low energy motors with sealed for life bearings having a maximum of 30W consumption at 60l/s. The fan must not exceed 0.5w of energy in 'stand-by' mode in compliance with the EUP Directive.

The motor shall have locked motor protection to prevent overheating in the event of fan failure.

The fan shall operate at a noise level of no more than 45dBA at 3m when at maximum speed.

The fan shall be capable of operating in 'continuous' mode with independent low level and boost settings ranging from 6 l/s up to 60l/s complete with overrun facility ranging from 1-30 minutes. The fan shall incorporate a switch to enable the fan to operate as an intermittent fan with settings of 15l/s, 30l/s or 60l/s as required. All in accordance with part 'L' of the 2010 building regulations and to meet the specific requirements of all individual applications. 100mm diameter and 125mm diameter spigot options must be available to suit the given mode of operation and the intended application.

The fan shall be suitable for operation without a filter and an easily accessible, removable impellor for ease of cleaning — a fail-safe electrical fan power cut off must be incorporated within the fan cover to ensure safety during any cleaning operation. A facility for an 'optional' washable filter must also be incorporated as an alternative to the described cleaning operation.

The fan shall be one unit suitable for both 230V operation and by a simple conversion by the installer to a 24V DC SELV operation complete with housing for the transformer components. The fan shall also be IPX4 rated.

The fan shall also be capable of boosting the fan speed automatically when the humidity level rises above 50%. This must include 'humidity tracking' such that the boost will gradually increase and decrease in accordance with the rise and fall in humidity levels to enable effective humidity control in the most energy efficient way.

The fan shall also be complete with a 'day-run-monitor' to enable verification of the fan operation over any period of time.

The case shall be made of 100% re-cycable ABS or PC ABS plastic.

For commissioning purposes the unit shall have a miniature control panel mounted in its facia hidden behind the front cover facilitated high and low speed adjustment together with run on timer. The front cover shall be removable without the aid of tools. Any adjustments shall be quickly and easily achieved with a standard screwdriver. A control panel shall have status indication lamps behind the grille section.

In addition to the above the fan shall have the following options:-

- Side spigot kit for multi-room operation
- · Recess kit
- · Window mounting kit

All of the above shall be complete with a 5 year manufacturer's warranty (1 year parts and labour and 4 additional years parts only).