
Motion detector

IS 180-2

white EAN 4007841 603212 Article number 603212





Function description

Homeowner's darling. Infrared wall sensor IS 180-2, for indoors and out, ideal for expansive building fronts and driveways, corner wall bracket for corner mounting available as accessory, 180° angle of coverage, reach can be set up to 12 m or up to 5 m, selectable time and twilight threshold, detection zone can be customised with shrouds.

Technical specifications

Dimensions (L x W x H)	56 x 76 x 120 mm	LED lamps < 2 W	16 W
Manufacturer's Warranty	3 years	LED lamps > 2 W < 8 W	64 W
Settings via	Potentiometers	LED lamps > 8 W	64 W
With remote control	No	Capacitive load in µF	132 μF
Version	white	Technology, sensors	passive infrared, Light sensor
PU1, EAN	4007841603212	Mounting height	1,80 – 4,00 m
Туре	Motion detectors	Mounting height max.	4,00 m
Application, place	Indoors, Outdoors	Optimum mounting height	2 m
Application, room	outdoors, front door, all round the building, terrace / balcony, courtyard & driveway	Detection angle	180 °
		Angle of aperture	90 °
Calaura		Sneak-by guard	Yes
Colour	white	Capability of masking out individual	
Colour, RAL	9010	segments	Yes
Includes corner wall mount	No	Electronic scalability	No
Installation site	wall, corner	Mechanical scalability	No
Installation	Surface wiring, Wall, corner	Reach, radial	r = 1.5 m (4 m ²) / r = 3 m (14 m ²)
IP-rating	IP54	Reach, tangential	r = 5 m (39 m ²) / r = 12 m (226 m ²)

03.2023 Page 1 from 3





white EAN 4007841 603212 Article number 603212



Technical specifications

Protection class	II		
Ambient temperature	-20 - 50 °C		
Material	Plastic		
Mains power supply	230 V / 50 Hz		
Switching output 1, resistive	1000 W		
Switching output 1, number of LEDs / fluorescent lamps	6 pcs.		
Fluorescent lamps, electronic ballast1000 W			
Fluorescent lamps, uncorrected	500 VA		
Fluorescent lamps, series-corrected	1 406 VA		
Fluorescent lamps, parallel- corrected	406 VA		
Switching output 1, low-voltage halogen lamps	1000 VA		

Switching zones	504 switching zones
Twilight setting	2 – 2000 lx
Time setting	5 s – 15 Min.
Basic light level function	No
Main light adjustable	No
Twilight setting TEACH	No
Constant-lighting control	No
Interconnection	Yes
Type of interconnection	Master/master
Interconnection via	Cable

Accessories

EAN 4007841 085148

Corner wall mount for IS 180-2, IS 2180-2 and IS 2180 ECO

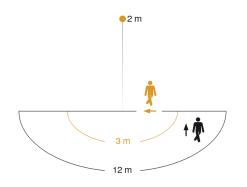




EAN 4007841 603212 Article number 603212

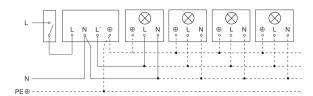


Detection Zone

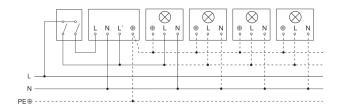


Possible mounting height: 1,80 m- 4,00 m Orange: radial Black: tangential

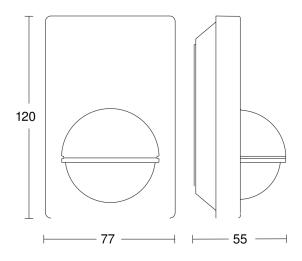
Light without neutral conductor



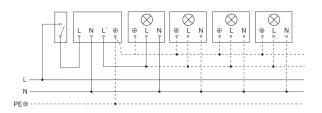
Connection using two-circuit switch for manual and automatic operation



Dimension Drawing



Light with neutral conductor



Circuit diagram Connection via a changeover switch for continuous and automatic operation

